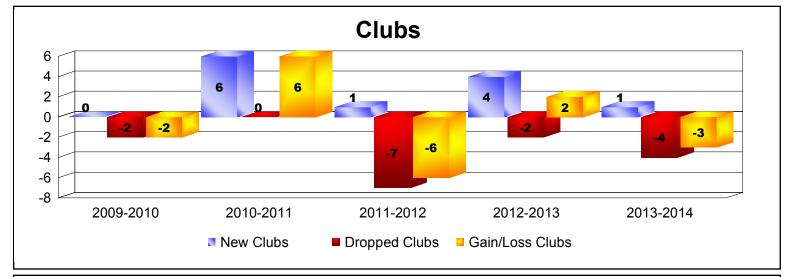
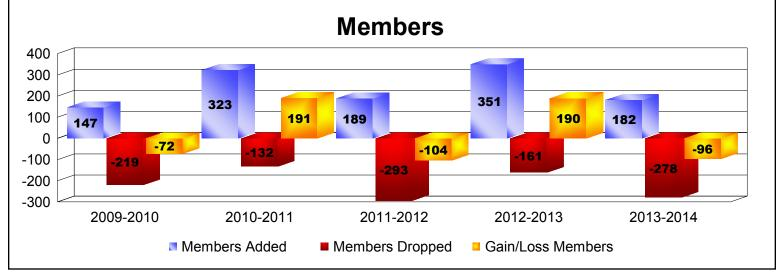
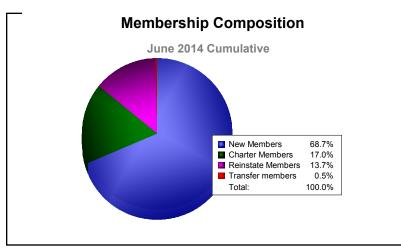
District H 2

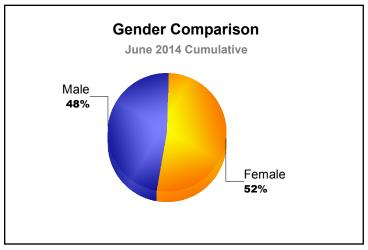
As of June 2014 Cumulative

Year	New Clubs	Dropped Clubs	Gain/ Loss Clubs	New Members	Charter Members	Reinstate Members	Transfer Members	Total Member Added	Total Members Dropped	Gain/ Loss Members
2009-2010	0	-2	-2	112	0	34	1	147	-219	-72
2010-2011	6	0	6	131	172	17	3	323	-132	191
2011-2012	1	-7	-6	106	41	41	1	189	-293	-104
2012-2013	4	-2	2	216	100	31	4	351	-161	190
2013-2014	1	-4	-3	125	31	25	1	182	-278	-96
Average	2	-3	-1	138	69	30	2	238	-217	22









MBR0065 Page 1 of 1 9/2/2014 12:32:37PM